

CONTENTS

About this report 1

The public investment gap for SDG 2 2

Main sources of development finance for SDG 2 3

Blended finance remains nascent but shows promise 5

Findings and recommendations 8

Key finding 1 11

Key finding 2 17

Key finding 3 29

Key finding 4 35

Conclusion 37

References 38

Annex

List of stakeholders engaged 43

ACKNOWLEDGEMENTS

The authors would like to acknowledge the important and substantive contributions of the following people: Nicole Burch, Mali Eber-Rose, Natalie Mouyal, Maurizio Navarra and Michelle Tang. The report was produced in accordance with IFAD's Guidelines for Publishing, and was graphically designed and laid out by Andrea Wöhr (WOERDESIGN), Graphic Design Consultant.

RECOMMENDED CITATION

Perera, O., Smaller, C., El Harty, K. and Lefebvre, L. 2024. *Unleashing the Catalytic Power of Donor Financing to Achieve Sustainable Development Goal 2.* Global Donor Platform for Rural Development and Shamba Centre for Food & Climate.

 $\hbox{@ 2024 Secretariat of the Global Donor Platform for Rural Development, hosted by IFAD}$

The report is a consensus-based document, produced under the guidance and supervision of the Board Members of the Global Donor Platform for Rural Development (GDPRD), with a view to providing guidance for actions that can be taken by donor organizations and others, to support food systems transformation. It is a non-binding paper, and does not necessarily reflect the specific policies or positions of individual GDPRD members. The designations employed and the presentation of material in this publication do not imply the expression of any opinion whatsoever on the part of the International Fund for Agricultural Development of the United Nations concerning the legal status of any country, territory, city or area or of its authorities, or concerning the delimitation of its frontiers or boundaries. The designations "developed" and "developing" economies are intended for statistical convenience and do not necessarily express a judgement about the stage reached by a particular country or area in the development process. This publication or any part thereof may be reproduced without prior permission from IFAD, provided that the publication or extract therefrom reproduced is attributed to IFAD and the title of this publication is stated in any publication and that a copy thereof is sent to IFAD.

ABOUT THIS REPORT

This report presents the findings and recommendations of the enquiry into sustainable finance in agrifood systems conducted by the Shamba Centre for Food & Climate for the members of the Global Donor Platform for Rural Development.

The enquiry explored two questions.

- (i) How are donors working to make their financing more catalytic?
- (ii) How are donors using their concessional financing to crowd in commercial financing from development finance institutions (DFIs) and the private sector (see Box 1)?

Interviews took place – under Chatham House rules – with over 70 respondents, including representatives of donor agencies, philanthropic foundations, DFIs, public and blended funds, fund managers, investment advisers, international organizations, NGOs, investor networks and sustainable finance networks, academics and experts on sustainable finance.

The central message is that, if donors and DFIs take higher risks with their grants and lending, every donor dollar has the potential to mobilize four dollars in commercial finance. When this happens, agrifood small and medium-sized enterprises (SMEs) will have more financing, domestic lenders will participate and markets will deliver affordable borrowing prices. This is the catalytic power of aid.

The idea of blending public and private sources of finance is not new but remains nascent, particularly within agrifood systems. Donors are already complementing their traditional concessional financing with commercial lending. In tandem, DFIs have indicated a willingness to work with dedicated funds from their shareholder governments to take on higher risks and support domestic lenders and institutions over the longer term. Taking these ideas to scale will require widespread changes by donors, DFIs and their beneficiaries in developing countries; doing so will make agrifood development finance truly transformative.

BOX 1 WHAT ARE CONCESSIONAL AND COMMERCIAL FINANCE?

Concessional finance includes grants, equity and loans that are longer term and offered at below-market interest rates, and loan guarantees that aim to reduce the risk for private investors and DFIs. They are provided by donors and philanthropic foundations.

Commercial finance refers to equity and loans offered at market rates. They are provided by DFIs and private investors.



The public investment gap for SDG 2

A series of reports from leading research institutes and international organizations have provided evidence of the gap in public investment needed to achieve Sustainable Development Goal (SDG) 2 by 2030 (Akademiya2063 and ZEF, 2020; FAO et al., 2020; Laborde et al., 2020; von Braun et al., 2020). According to these reports, the estimated additional public investment needed from donors and recipient countries ranges between US\$33 billion and US\$50 billion per year until 2030. The research community agrees that the donor share of this total is about US\$14 billion more per year, or roughly double the current level of spending on agriculture and food security, excluding emergency food assistance (Laborde et al., 2020; von Braun et al., 2020).

Main sources of development finance for SDG 2

Official development assistance (ODA) grants for agriculture and food security comprise one of the major sources of development finance in the global effort to eradicate hunger sustainably and achieve SDG 2. For the past 16 years, donors have consistently allocated significant volumes of public finance in the form of grants to agriculture and food security. Overall, between 2007 and 2021, the global volume of ODA grants for agriculture and food security increased, with the value growing from US\$8.9 billion per year in 2007 to US\$14 billion in 2021. However, since 2010, it has remained relatively constant, hovering between US\$12 billion and US\$15 billion in value, with no clear upward or downward trend. By contrast, and although it makes up only a fraction of all ODA allocated to agriculture and food security, ODA for emergency food assistance has increased by 77 per cent (see Figure 1).

ODA loans are also being used to fill the investment gap for agriculture and food security to achieve SDG 2. ODA loans are provided on a concessional basis, in other words, with longer repayment periods and lower interest rates than commercial loans. According to the Organisation for Economic Co-operation and Development (OECD) Development Assistance Committee Creditor Reporting System, ODA loans for agriculture and food security amounted to US\$10.2 billion in 2021 (constant 2021 prices) (OECD. Stat, 2023).

FIGURE 1 ODA FOR AGRICULTURE AND FOOD SECURITY HAS STAGNATED WHILE EMERGENCY FOOD ASSISTANCE HAS INCREASED

ODA grants in billions of United States dollars, 2007–2021 (constant 2021 value)



Note: Analysis using Ceres2030 definition of ODA for agriculture and food security. *Chart*: Mali Eber-Rose | *Source*: OECD.Stat, 2023

Multilateral and bilateral development banks are the other major source of development finance. They not only channel ODA grants and loans from bilateral donors but also use their own money to provide concessional and commercial finance at market rates. For instance, in 2023 the Asian Development Bank, the African Development Bank and the Islamic Development Bank committed US\$14 billion, US\$10 billion and US\$5 billion, respectively, to sustainable agricultural transformation programmes (African Development Bank Group, 2021a).

Despite these efforts, development finance alone is insufficient to fill the additional US\$33 billion to US\$50 billion per year investment gap in order to achieve SDG 2 by 2030. The investment gap will not be filled by the public sector exclusively. More is needed to make other sources of development finance work, including commercial loans from multilateral and bilateral development banks, and blended finance from both public and private sectors.

Blended finance remains nascent but shows promise

The United Nations Addis Ababa Action Agenda underscored the significance of blended finance as a key instrument for leveraging public and private sector finance to advance progress towards the 2030 Agenda for Sustainable Development (United Nations, 2015). It is an underused but potentially powerful strategy that donors have available to make their aid catalytic (see Box 2).

BOX 2 WHAT IS BLENDED FINANCE?

Blended finance is the use of concessional finance from donors and philanthropic foundations to mobilize commercial finance from DFIs and private investors to invest in projects that are too risky and lack sufficient returns for private investors.

Blended finance is therefore an important strategy to bridge the investment gap to achieve SDG 2.

The OECD defines blended finance as "the strategic use of development finance for the mobilization of additional finance towards sustainable development in developing countries, where additional finance refers to commercial finance" (OECD, 2020, p. 5).

The DFI Working Group defines blended finance as "[c]ombining concessional finance from donors or third parties

alongside DFIs' normal own-account finance and/or commercial finance from other investors, to develop private sector markets, address the Sustainable Development Goals (SDGs), and mobilize private resources" (DFI Working Group on Blended Concessional Finance for Private Sector Projects, 2023).

For example, the Land Degradation
Neutrality Fund, launched in 2017, finances
projects that reduce and reverse land
degradation. The French Development
Agency, the European Investment Bank, the
Government of Luxembourg and IDB Invest
provide low-interest loans and grants.
The Global Environment Facility provides
grants for technical assistance. Commercial
finance comes from the Fondation de
France, Garance Mutuelle, BNP Paribas
Cardif and others.

FIGURE 2 THE VOLUME AND VALUE OF BLENDED FINANCE SINCE 2019 INDICATE A POSSIBLE SHIFT TOWARDS SMALLER TICKET SIZES

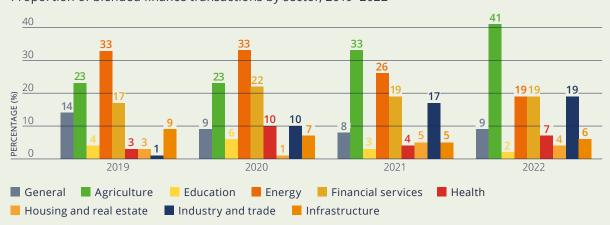
Annual volume and value (in billions of United States dollars) of blended finance transactions, 2014-2022



Chart: Lysiane Lefebvre | Source: Convergence, 2023

FIGURE 3 BETWEEN 2019 AND 2022, THE SHARE OF BLENDED FINANCE TRANSACTIONS TARGETING AGRICULTURE STEADILY INCREASED

Proportion of blended finance transactions by sector, 2019–2022



 $\it Note$: The percentages cannot be summed to 100 per cent as a single transaction may target more than one sector.

Chart: Kamal El Harty | Source: Convergence, 2023

The amount of ODA that is directed towards blended finance annually is around 2 to 3 per cent of all ODA (Convergence, 2021). Over the past 10 years, the blended finance market has seen an annual average of 77 transactions, with 41 of these specifically targeting climate. Climate-related projects attract the highest volume and value of finance. The median annual financing for the entire market has been approximately US\$14 billion, with about half (US\$7.69 billion) dedicated to climate-focused deals.

While the number of blended finance deals per year increased from 79 deals in 2018 to 117 deals in 2022, the total amount of financing decreased from US\$18.5 billion to US\$8 billion over the same period. This indicates that the focus of blended finance is shifting towards smaller transactions (see Figure 2) (Convergence, 2023).

The proportion of transactions in agriculture has also grown, from 23 per cent in 2019 to 41 per cent in 2022 (see Figure 3) (Convergence, personal communications, 2023). The increase in the use of blended finance in agriculture and food systems has been primarily driven by financing agrifood businesses, particularly those involved with agricultural inputs (Convergence, 2021).



The enquiry into sustainable finance in agrifood systems led to **four key findings and four key recommendations**, all of which aim to increase the flow of financing to sustainable projects and businesses that contribute to the realization of SDG 2. They are based on inputs from engagement with representatives of 69 organizations and 12 individual experts.

The four key findings and recommendations are listed below. They are discussed in detail in the sections to follow. Definitions of key terms are also provided.

KEY FINDING 1: Blended finance can make the biggest contribution to SDG 2 by focusing on the missing middle: agrifood SMEs seeking finance of between US\$50,000 and US\$2 million (see Box 4).

KEY RECOMMENDATION 1: Donors and DFIs can increase the flow of finance to agrifood SMEs by:

- building the agrifood expertise and risk appetite of domestic lenders, including developing an agrifood credit risk assessment scorecard, as proposed by the United Nations Economic Commission for Africa;
- ii. scaling up priority lending programmes and results-based lending incentives for domestic banks, encouraging them to use their own balance sheets to lend to agrifood SMEs;
- iii. increasing finance for affordable, indemnity-based, weather-indexed and crop-indexed insurance;
- iv. incorporating bookkeeping and accounting skills into SME technical assistance programmes.

KEY FINDING 2: Every dollar of concessional finance can mobilize four dollars of commercial finance (see Figure 6); however, whether those four dollars deliver a sustainable development impact will determine if blended finance can bring not only financial additionality but also development additionality.

KEY RECOMMENDATION 2: Donors and the wider blended finance community can expand the pool of blended finance by:

- reducing transaction costs related to the exploration, negotiation and conclusion of blended finance transactions;
- ii. exploring how donors can provide not only first-loss financing (see Box 3) but also lending at commercial rates, where returns on these investments can be ring-fenced for reinvestment into the same or other blended transactions;
- iii. continuing to provide grants for technical assistance for SMEs and domestic lenders, as they bring high levels of financial and development additionality;
- iv. sharing data, reducing transaction costs and collaborating on cofinancing through the creation of a multi-donor working group, supported by a sustainable finance knowledge hub.

KEY FINDING 3: DFIs are governed by rules that discourage them from taking risks to provide finance that would otherwise not be available from commercial lenders.

KEY RECOMMENDATION 3: Donor governments must provide DFIs with dedicated funds that allow them to:

- i. offer higher-risk loans, such as first loss and mezzanine debt, that have well-defined targets on sustainable food and agriculture;
- ii. provide long-term credit lines, guarantees, transaction advice and technical assistance to domestic financial institutions to build institutional knowledge on sustainable agrifood systems.

KEY FINDING 4: More research and data on the performance of agrifood SME loans that originate from donors are a prerequisite for making ODA more catalytic.

KEY RECOMMENDATION 4: Donors should create a data repository on the performance of agrifood SME loans, building on the experience of the Council on Smallholder Agricultural Finance (CSAF) and MIX Market.

BOX 3 WHAT ARE FIRST LOSS, SENIOR DEBT, MEZZANINE DEBT AND LOAN GUARANTEES?

First loss is a type of concessional finance where the lender is the first in line to take a loss if the project or fund fails.

Senior debt is a type of loan with commercial interest rates. These loans are the first to be repaid, before any other creditors or shareholders, if the project or fund fails.

Mezzanine debt can be concessional or commercial finance. It gives the lender the right to convert to an ownership stake (equity) if the borrower does not repay the debt on time and in full.

Loan guarantees are guarantees provided by a third party who agrees to repay the loan if the borrower defaults.

Sources: K4D, 2021; SDC, 2017; USAID, 2023



KEY FINDING 1

Blended finance can make the biggest contribution to SDG 2 by focusing on the missing middle: agrifood SMEs seeking finance of between US\$50,000 and US\$2 million.

KEY RECOMMENDATION 1

Donors and DFIs can increase the flow of finance to agrifood SMEs by:

- building the agrifood expertise and risk appetite of domestic lenders, including developing an agrifood credit risk assessment scorecard, as proposed by the United Nations Economic Commission for Africa;
- ii. scaling up priority lending programmes and resultsbased lending incentives for domestic banks, encouraging them to use their own balance sheets to lend to agrifood SMEs;
- iii. increasing finance for affordable, indemnity-based, weather-indexed and crop-indexed insurance;
- iv. incorporating bookkeeping and accounting skills into SME technical assistance programmes.

Lending to the missing middle is challenging because of the high risks and costs (see Box 4). For example, CSAF reported an average loss of US\$18,700 on a loan of US\$665,000 to agrifood SMEs, excluding the cost of funds. CSAF also found that loans below US\$500,000 carried an 80 per cent higher risk of default than larger loans (CSAF, 2018).

BOX 4 WHO IS THE MISSING MIDDLE?

The missing middle refers to agrifood SMEs seeking finance of between US\$50,000 and US\$2 million. They face challenges in accessing finance because they fall within a range that is too small for commercial banks to serve and too large for microfinance institutions.

Defining agrifood SMEs

"Agri-SMEs are profit-oriented enterprises that are involved in the agricultural value

chain either directly or by providing enabling services to value chain actors" (SAFIN and ISF Advisors, 2020, p. 2). They must be able to service an investment of US\$50,000 to US\$2 million, have more than 5 but less than 250 employees, have an annual turnover of US\$100,000 to US\$5 million and/or have total assets of at least US\$20,000 (SAFIN and ISF Advisors, 2020).

This results in an agrifood SME financing gap estimated at US\$106 billion annually across sub-Saharan Africa and South-East Asia (see Figure 4) (ISF Advisors, 2022).

Despite active efforts from impact investors, agrifood SMEs that supply domestic markets are still largely missing out. Impact investors use purchasing contracts, contract farming agreements and offtake agreements as guarantees, which allows them to provide loans without requiring collateral. But these contracts are in hard currency because impact investors want to avoid risks associated with exchange rate fluctuations. Therefore, a significant proportion of impact financing flows to SMEs producing for export. Those SMEs producing indigenous grains, fruits and vegetables to serve local markets and working in local currencies are largely left out. Impact investors are increasingly moving to finance local market producers in local currencies, but lending to this segment involves higher risks and costs.

In 2022, lenders from CSAF primarily directed their lending to cash crop value chains (CSAF, 2023a). Agrifood SMEs and farmers' organizations involved in coffee, cocoa, cashew nuts, soya beans and quinoa received most of the loans, with only 24 per cent going to value chains of other crops for domestic consumption in 2022 (see Figure 5) (CSAF, 2023b).

FIGURE 4 THE AGRIFOOD SME FINANCING GAP ACROSS SUB-SAHARAN AFRICA AND SOUTH-EAST ASIA IS ESTIMATED AT US\$106 BILLION (66 PER CENT OF TOTAL FINANCING NEED) ANNUALLY

Agrifood SME financing gap across sub-Saharan Africa and South-East Asia in billions of United States dollars



According to one fund manager interviewed:

"If you are growing organic coffee designed for foreign markets, you can find lenders. But, if you are growing cassava or carrots for local markets and want lending in local currency, there is practically nobody. Local lenders have to fill this gap. They are not doing so because sustainable agrifood businesses are not often profitable in the shorter term, and because local lenders do not understand the agrifood sector."

(Fund manager, Shamba Centre enquiry into sustainable finance, 2023)

Domestic lenders need both incentives and better data on the financial performance of agrifood SMEs to increase lending to the missing middle. The prevalent perception of risks driven by lack of data, knowledge and transparency impedes domestic lenders from lending even when credit lines and guarantees from donors and DFIs are available. Historically, financing for agriculture by domestic lenders in developing countries has been very low and remains so. For example, the proportion of total credit extended to the agricultural sector in Africa increased from 3.9 per cent in 2000 to 4.3 per cent in 2019 (Koloma and Kemeze, 2022). To address this issue, the representative interviewed from the United Nations Economic Commission for Africa recommended the development of a credit risk assessment scorecard targeted at domestic lenders.

FIGURE 5 MOST FINANCING IS GOING TO CASH CROPS DESTINED FOR EXPORT RATHER THAN FOOD CROPS MEANT FOR DOMESTIC CONSUMPTION

Volume of lending by value chain in millions of United States dollars, 2013-2022

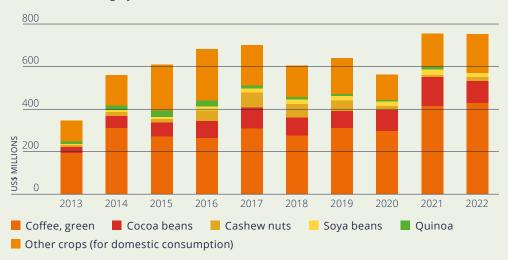


Chart: Lysiane Lefebvre | Source: CSAF, 2023a

Credit lines and guarantees may also not be sufficient to increase the risk appetite of domestic lenders. Stakeholders provided anecdotal evidence of credit lines and guarantees that remained nearly unused due, in part, to the lack of agrifood expertise within domestic banks.

New incentives, such as priority lending and results-based financing, are therefore needed to increase domestic banks' comfort and appetite in the sector (see Box 5). The example of Aceli Africa, funded by the Swiss Agency for Development and Cooperation, the United Kingdom's Foreign, Commonwealth & Development Office, the United States Agency for International Development, the IKEA Foundation and Convergence, is a case in point (see Box 6).

According to one fund manager:

"Traditional loan guarantees provided by donors to local banks don't often result in lending, as they don't increase the risk appetite of the local banks to explore the food and agriculture sector. What we therefore need are incentives that motivate and even prompt local banks to say: 'we are being invited to explore a new market and donors will pay for us to do it.' In good times, these banks will develop expertise and appetite in the sector and donors can hopefully then step aside."

(Fund manager, Shamba Centre enquiry into sustainable finance, 2023)

Insurance is key to improving SMEs' credit risk profiles and their eligibility for pre-harvest financing. Insurance remains underdeveloped: out of the 600 million farmers in Africa, only 600,000 have insurance coverage (Stevens, 2023). Continued donor financing is needed to increase affordable, indemnity-based, weather-indexed and crop-indexed insurance to the missing middle (see Box 7).

BOX 5 WHAT IS PRIORITY LENDING?

Priority lending programmes are designed and led by central banks to increase lending to economically important but less profitable sectors of the economy that would otherwise not receive affordable and timely credit.

As part of programme implementation, retail banks are issued with sector-specific lending targets that are accompanied by tradeable priority sector certificates. Banks exceeding their lending targets can trade their surplus certificates with those that fall short. In the absence of tradeable priority certificates, central banks can

require banks that do not meet lending targets to lend to public institutions at very low interest rates. Priority lending does not require banks to lend at lower interest rates, but rather to develop sector-specific experience and risk appetite.

What is results-based financing?

Results-based financing involves a financier being willing to make payments to an agent who assumes responsibility for achieving predefined results. Results-based financing is thus made available once predefined results have been achieved and independently verified.

Source: OECD, 2014

Technical assistance to SMEs needs to focus on financial skills, such as bookkeeping and accounting, to help them better manage equity and loans from commercial and concessional finance. Stakeholders participating in the enquiry highlighted that many SMEs do not have the financial literacy and accounting skills to work with domestic banks, DFIs and private investors. This lack of skills does not inspire investor confidence, which is key to improving access to finance. Donors also highlighted that technical assistance with bookkeeping and accounting was nascent and provision should increase.

BOX 6 ACELI AFRICA

Aceli Africa provides results-based financial incentives to domestic lenders in Kenya, Rwanda, the United Republic of Tanzania, and Uganda. In the absence of these incentives, local lenders would not be lending to agrifood SMEs. The incentives are designed based on lending data from 31 financial institutions, including local banks, international social lenders and members of CSAF.

- A partial loan guarantee is given to domestic lenders for loans of between US\$25,000 and US\$1,75 million.
- Origination incentives for domestic lenders cover the costs of providing loans of between US\$25,000 and US\$500,000 to SMEs in remote areas or for specific value chains, such as local food crops.
- Impact bonuses are given to domestic lenders for loans extended to SMEs

- that meet higher requirements on environmental and social performance, gender inclusion, food security and nutrition.
- Aceli Africa accompanies these incentives with technical assistance for agrifood SMEs and capacity-building for domestic lenders.

Aceli Africa's budget for 2020–2025 is US\$75 million, more than 50 per cent of which is used to provide incentives. As of October 2023, Aceli Africa's incentives had supported 1,404 loans totalling US\$142 million (60 per cent of loans to first-time borrowers). The SMEs receiving loans employ 25,000 workers and provide market access to 834,000 smallholder farmers. Enterprises returning for a second loan have increased revenues by 27 per cent.

Sources: SDC, 2022; Milder, B., personal communication, 12 October 2023

BOX 7 NATIONAL AGRICULTURE INSURANCE SCHEME, RWANDA

Despite the participation of local insurers and international underwriters, the launch of an agricultural insurance pilot in Rwanda in 2011 was met with low demand for insurance. This was due to the high cost of premiums and low levels of awareness of the benefits of insurance for agrifood SMEs and smallholder farmers.

In 2019, the Ministry of Agriculture and Animal Resources launched the National Agriculture Insurance Scheme in partnership with three insurance

Source: Access Finance Rwanda, 2020

companies: SONARWA, Prime Insurance and Radiant. The scheme involved government subsidies that covered 40 per cent of the premium payments for weather-indexed and yield-indexed insurance. This increased the eligibility of smallholder farmers and SMEs for preharvest financing.

The One Acre Fund, supported by donor concessional finance, is also a key participant in developing Rwanda's agricultural insurance market.



KEY FINDING 2

Every dollar of concessional finance can mobilize four dollars of commercial finance; however, whether those four dollars deliver a sustainable development impact will determine if blended finance can bring not only financial additionality but also development additionality.

KEY RECOMMENDATION 2

Donors and the wider blended finance community can expand the pool of blended finance by:

- reducing transaction costs related to the exploration, negotiation and conclusion of blended finance transactions;
- ii. exploring how donors can provide not only first-loss financing but also lending at commercial rates, where returns on these investments can be put aside for reinvestment into the same or other blended transactions;
- iii. continuing to provide grants for technical assistance for SMEs and domestic lenders, as they bring high levels of financial and development additionality;
- iv. sharing data, reducing transaction costs and collaborating on cofinancing through the creation of a multi-donor working group, supported by a sustainable finance knowledge hub, to share data, save time and collaborate on cofinancing.

The appetite among donors to experiment with blended financing is growing. This is reinforced by the 2015 Paris Agreement, the 2022 Kunming–Montreal Global Biodiversity Framework, and national policies on climate, nature and green finance (see Box 8).

BOX 8 HOW DONORS ARE PARTICIPATING IN BLENDED FINANCE: TRANCHES AND TYPES OF FUNDING WITH EXAMPLES

First loss

Inter-American Development Bank Invest, the Global Environment Facility and the Government of Luxembourg are among the first-loss financiers of the Land Degradation Neutrality Fund, launched in 2017. The fund has a target of US\$300 million, of which roughly 20-30 per cent is reserved for first-loss capital (Principles for Responsible Investment, 2019).

Equity

In 2021, the African Development Bank and the European Investment Bank approved equity investments of US\$10 million and US\$18 million, respectively, in the ARCH Cold Chain Solutions East Africa Fund (African Development Bank Group, 2021b).

Senior debt

In 2010, KfW Development Bank (KfW) and the German Federal Ministry of Economic Cooperation and Development committed US\$88 million to establish the Africa Agriculture and Trade Investment Fund. KfW holds both equity and senior debt (Burwood-Taylor, 2014).

Guarantees and risk mitigation

The United States Agency for International Development, through its former Development Credit Authority, provided

credit guarantees of up to US\$250 million to the IDH Farmfit Fund, launched in 2018, and of US\$37.5 million to the Food Securities Fund, launched in 2022 (Chemonics and Kois, 2021).

Technical assistance

The Norwegian International Climate and Forest Initiative is the anchor investor in the &Green Fund, launched in 2021, committing a US\$100 million grant. Of this, US\$1 million was ring-fenced for a dedicated technical assistance budget (&Green, 2023).

Project development grants

The governments of Germany and Luxembourg are funding the Restoration Seed Capital Facility, providing grants of up to US\$750,000 to help launch blended funds on sustainable agriculture (Restoration Seed Capital Facility, 2023).

Results-based financing grants

The Swiss Agency for Development and Cooperation funded the Root Capital and Inter-American Development Bank Lab to develop social impact incentives. Using these incentives and a US\$1 million initial outcome payment, Roots of Impact disbursed US\$12 million in loans to 32 high-impact, early-stage agrifood SMEs (Naeve, 2022).

The data show that every dollar of concessional finance, on average, is mobilizing four dollars of commercial finance. The rate at which concessional finance mobilizes commercial finance is known as the **leverage ratio**. The average leverage ratio across sectors has remained consistent over the last five years, with every dollar of concessional financing mobilizing four dollars of commercial financing (Convergence, 2023) (see Figure 6).

However, of the US\$4.10 of commercial financing mobilized, only US\$1.80 comes from private investors; the remaining US\$2.30 comes mostly from DFIs themselves (see Figure 7). This shows that the blended finance market is dominated by DFIs who benefit from the concessional finance provided by donor governments. When donors take the first loss, DFIs are well positioned to subsequently offer commercial finance using their own funds.

FIGURE 6 ON AVERAGE, EVERY US\$1.00 OF CONCESSIONAL FINANCING MOBILIZES US\$4.10 OF COMMERCIAL FINANCING

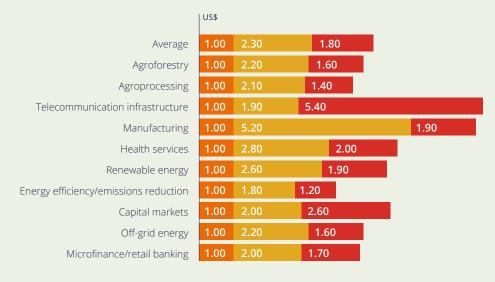
Leverage ratio across sectors



Chart: Lysiane Lefebvre | Source: Convergence, 2023

FIGURE 7 LESS THAN HALF OF THE COMMERCIAL FINANCE MOBILIZED IS SOURCED FROM PRIVATE INVESTORS

Breakdown of commercial financing in the leverage ratio, across sectors, in United States dollars



- Concessional financing
- Commercial financing from development finance institutions and philanthropic sources
- Commercial financing from private sector investors

Chart: Kamal El Harty | Source: Convergence, 2023

This speaks to the DFIs' definition of blended finance, which is the combination of donor concessional finance with their own-account and/or commercial finance to mobilize private sector financing (see Box 2). This practice, however, represents a missed opportunity for expanding the pool of blended finance, as DFIs should ideally be complementing donor concessional finance with additional financing provided at below-market rates to anchor and de-risk investment by private investors.

In the **agriculture subsectors**, on average, every US\$1.00 of concessional financing going to agroforestry mobilizes US\$3.80 of commercial financing, of which only US\$1.60 comes from private investors while US\$2.20 comes from DFIs and philanthropic financiers (see Figure 7). In the agroprocessing subsector, every US\$1.00 of concessional financing mobilizes US\$3.50 of commercial financing, of which only US\$1.40 comes from private investors and the remaining US\$2.10 comes from DFIs (see Figure 7).

Leverage ratios must be treated with caution because they only show part of the picture. For example, leverage ratios do not show how important concessional financing was to launching the project/fund. Moreover, they do not demonstrate whether development outcomes were achieved. This is at the heart of the debate around additionality. Using leverage ratios must therefore be accompanied by a comprehensive analysis that considers additionality – that is, the alignment with development goals and other factors to ensure that the desired positive outcomes for development are achieved without distorting markets (OECD, 2021).

Leverage ratios can also increase over time. For example, when DFIs provide guarantees to domestic banks to encourage lending to riskier borrowers, the leverage ratio is higher, as it includes the loans disbursed by the domestic banks. Similarly, as blended funds mature and their track records improve, they attract more private investors (see Box 9).

What must also not be ignored is that it is the billions of dollars in long-term ODA grants that create the foundation for blended finance. It is these grant investments that help to reduce poverty and support agrifood SMEs as they survive, learn and mature to the level where they may eventually benefit from blended financing.

As one blended fund said:

"It is public money that is creating the baseline for us to take companies and farmers' organizations to the next level of growth, innovation and maturity. Without donors patiently building markets and taking the associated risks of failure, we are nowhere."

(Blended fund, Shamba Centre enquiry into sustainable finance, 2023)

BOX 9 LEVERAGE RATIO OF THE AGRI3 FUND

The AGRI3 Fund, launched in 2020 by the United Nations Environment Programme and Rabobank, together with the Sustainable Trade Initiative and the **Dutch Entrepreneurial Development Bank** (FMO), aims to unlock at least US\$1 billion for DFIs, commercial banks and private investors to finance deforestation-free. sustainable agriculture and land use. The fund will accomplish this mission by offering partial loan guarantees to commercial banks, referred to as partner banks. These guarantees cover 30 per cent to 50 per cent of the exposure on loans ranging from US\$5 million to US\$10 million for sustainable agriculture projects in developing countries, which the partner banks would typically consider too risky. The fund also provides technical assistance to commercial banks.

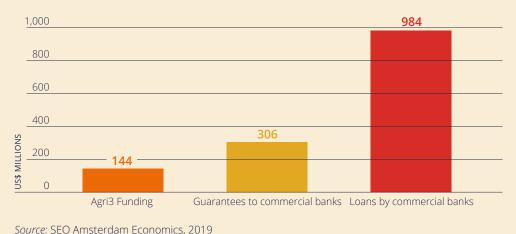
The AGRI3 model is based on extending guarantees to Rabobank, a commercial bank, with extensive expertise in

agriculture credit risk assessment, and other commercial banks. This enables commercial banks to provide senior debt with extended repayment periods to projects that would have been deemed too risky for financing without these credit enhancements. In addition, AGRI3 offers pre- and post-investment technical assistance to the financed projects. Consequently, AGRI3 can tap into Rabobank's existing client network and leverage their private capital in Brazil, India, Indonesia and Mexico.

The fund aims to achieve a target size of US\$144 million to be used to offer guarantees of up to US\$306 million to commercial banks, enabling them to unlock nearly US\$1 billion in commercial lending to sustainable agriculture projects in developing countries. This will allow the fund to achieve a leverage of seven times that of internal funding (see Figure 8).

FIGURE 8 AGRI3 FUND EXPECTS TO ACHIEVE A LEVERAGE RATIO OF SEVEN TIMES ITS FINANCIAL RESOURCES

Expected commercial lending to be mobilized by the AGRI3 Fund (in millions of United States dollars)



Innovation in agrifood blended funds is noteworthy. Blended funds have demonstrated additionality in crowding in domestic investors. They have made continued lending conditional on improved environmental and social performance, targeted investment in women-led businesses, strengthened trust and business links between SMEs, wholesalers and traders, and more (see Boxes 10 and 11).

BOX 10 THE FINANCING FOR AGRICULTURAL SMALL AND MEDIUM ENTERPRISES IN AFRICA (FASA) FUND

In September 2023, the United States Agency for International Development (USAID) and the Norwegian Agency for Development Cooperation, each with a preliminary contribution of US\$35 million, launched the FASA Fund to increase financing for smallholder farmers and agricultural SMEs in Africa with financing needs of between US\$200,000 and US\$5 million. The initial commitments from USAID and the Norwegian Agency for **Development Cooperation are expected** to attract additional contributions from other donors totalling US\$200 million. This multi-donor fund will then act as a fund of funds, providing first-loss financing to 30 to 40 funds with expertise and a good track record regarding smallholder agriculture. By reducing the investment risk for these funds, the US\$200 million donor contribution is expected to unlock US\$1 billion in commercial financing.

The FASA Fund focuses not only on the leverage ratio – the amount of commercial financing mobilized for every dollar of concessional financing – but also on development additionality. The US\$1 billion of commercial financing mobilized is expected to support 500 agrifood SMEs, create 60,000 private sector jobs, benefit 1.5 million smallholder farmers and positively affect about 7.5 million people.

The FASA Fund will provide first-loss financing to funds that invest in climate adaptation, crop diversity, regenerative agriculture and the restoration of soil health. The objectives of the fund are to:

- improve market access for small-scale producers;
- · strengthen local value chains;
- promote climate-resilient and genderinclusive food production;
- enhance food security, with a focus on nutrition and biodiversity.

Sources: Marketlinks, 2024; Norwegian Ministry of Foreign Affairs, n.d.; USAID, n.d.

BOX 11 AGDEVCO INVESTMENT IN JACOMA TROPHA

AgDevCo has been an investor in Tropha since 2014, committing US\$6.1 million in loans and US\$2 million in equity. Tropha is the Malawian subsidiary of the United Kingdom-based farming company Jacoma Estates. The subsidiary owns irrigated farming estates growing macadamia, chili and paprika in northern Malawi. Tropha buys, markets and processes crops from smallholder farmers who, as part of the Tropha outgrower scheme, are also provided with credit and technical assistance. The entire Tropha outgrower scheme supports 4,000 smallholder farmers, 47 per cent of whom are women.

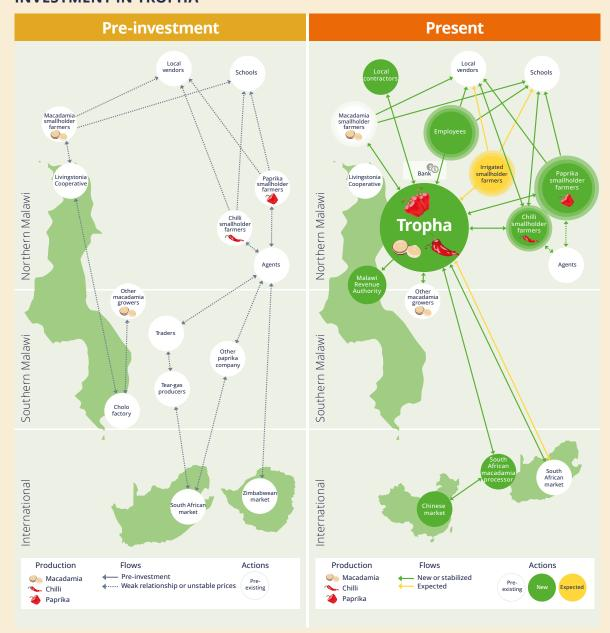
As a shareholder of Tropha, AgDevCo contributes to the strategic direction of Tropha's outgrower scheme and has catalysed an additional US\$8 million of equity from British International Investment (previously the CDC Group) and grant funding for a 100-hectare community irrigation scheme. Jacoma Tropha has

also received investment from British Investment International and Old Mutual, the South African pension fund.

The key development additionality of this project is the expansion of the outgrower scheme and the links that the scheme has developed with the wider market (see Figure 9). Before the AgDevCo Tropha investment, farmers worked with intermediaries who, taking advantage of their incomplete knowledge of markets and prices, bought their crops at very low prices. Farmers experienced great instability in demand and revenues. Since the investment, farmers have become more tightly integrated into their respective value chains. Tropha purchases the crops directly from the farmers and provides technical advice and pre-harvest credit. Tropha also handles part of the processing of macadamia and the full processing of chilli and paprika at its own facilities.

BOX 11 (CONTINUED)

FIGURE 9 FOOD VALUE CHAIN NETWORK BEFORE AND AFTER THE AGDEVCO INVESTMENT IN TROPHA



Source: AgDevCo, 2019

Sovereign wealth funds must join donors in de-risking and improving the domestic environment of both blended and commercial financing. As sovereign wealth funds are state-owned investment funds that invest in domestic industries and usually prioritize long-term returns over short-term liquidity, they are ideal stakeholders to partner with donors and DFIs in blended finance. The example of participation by the sovereign wealth fund of Rwanda, the Agaciro Development Fund, in the establishment of Africa Improved Foods is a case in point (see Box 12).

Sovereign wealth funds are also increasingly receptive to SDG-aligned opportunities. The International Forum of Sovereign Wealth Funds and the One Planet Sovereign Wealth Fund Network report that over 91 per cent of funds address climate change as part of their mandate, and sustainable agriculture and food security are among the preferred investment sectors (see Figure 10) (International Forum of Sovereign Wealth Funds and One Planet Sovereign Wealth Fund Network, 2023, p. 21).

FIGURE 10 SUSTAINABLE AGRICULTURE AND FOOD SECURITY ARE AMONG THE PREFERRED INVESTMENT SECTORS

Climate investment preferences of sovereign wealth funds

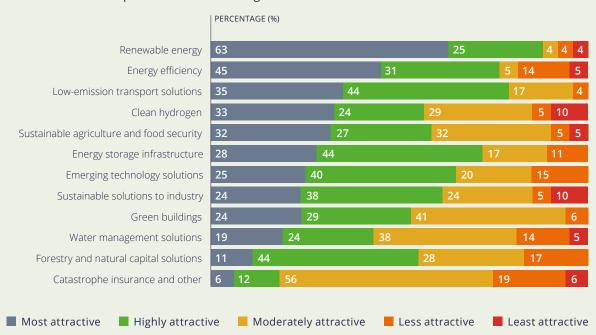


Chart: Kamal El Harty | Source: International Forum of Sovereign Wealth Funds and One Planet Sovereign Wealth Fund Network, 2023

BOX 12 AGACIRO DEVELOPMENT FUND COFINANCES AFRICA IMPROVED FOODS

Africa Improved Foods is a social enterprise producing affordable fortified foods for pregnant and lactating women and for infants. It was established in 2015 as a joint venture between the Agaciro Development Fund, Royal DSM, FMO, the Dutch entrepreneurial development bank, the Department for International Development Impact Acceleration Facility managed by the CDC Group and the International Finance Corporation (FMO, n.d.). This private-public partnership is built upon the innovative collaborative funding model, whereby each stakeholder contributes financing, expertise, technology or sustainable infrastructure to the project.

The Agaciro Development Fund invested in Africa Improved Foods by providing the company with warehouses and silos. This enabled the Agaciro Development Fund to monetize these former state-owned assets, assigning them a commercial financial

value and thus integrating them into the pool of assets that are owned and managed by Africa Improved Foods (Hamirani, n.d.). The Agaciro Development Fund therefore played a key role as an anchor investor and concessional financier in the establishment of Africa Improved Foods.

Using these warehouses and silos to source, process and store maize from domestic cooperatives, African Improved Food reduced post-harvest losses and increased the income of 450,000 smallholder farmers (FMO, n.d.).

In 2023, the Agaciro Development Fund also partnered with Hinga Wunguke, a USAID-funded Feed the Future initiative, to cofinance companies that assist farmers in accessing markets, improving post-harvest practices and increasing access to processing infrastructure, thereby minimizing post-harvesting and processing losses (The Chronicles, 2023).

Uncertainties on the additionality and opportunity costs of blended finance are undermining efforts to scale up. Some donors remain cautious about blended finance, as a large cross section of the agro-economy remains poor and not sufficiently profitable to meet the expected returns. They also question if the political mood for collaborating with private investors outweighs the opportunity costs, and if scarce ODA grants should even be deployed to explore blended transactions, as many of them may not materialize.

"There is too much attention on the photo opportunity in the launch of a blended fund. Politicians want to be seen to be working with the private sector, but the reality is that agrarian communities remain too poor for blended financing. Should we not continue traditional long-term grants to build these communities rather than invest in exploring blending which, at the end of the day, does not help relieve poverty?"

(Donor agency, Shamba Centre enquiry into sustainable finance, 2023)

"Completing the due diligence on a blended financing transaction takes a lot of time. We need to make sure that the project financial and development impacts [are] feasible, and that commercial lenders will not make excessive gains. We also need to study how we can increase additionality. All this takes time."

(Donor agency, Shamba Centre enquiry into sustainable finance, 2023)

But donors are being innovative in how they participate in blended financing. They view it as an inevitable strategy and one that they need to better understand, manage and lead. Donors are building internal expertise on structuring funds and exploring how they can directly finance projects (as opposed to financing a financial intermediary).

Moreover, donors are studying how they can move from providing concessional to commercial financing, with the latter bringing market rate returns, which donors are seeking to ring-fence and reallocate to results-based financing within the same fund. Between 2015 and 2020, development agencies and multi-donor funds predominantly offered concessional financing: 87 per cent of their blended finance commitments were provided under concessional terms, with the remaining 13 per cent priced at commercial rates (Convergence, 2021) (see Figure 11).

FIGURE 11 DONORS ALLOCATED A PORTION OF THEIR COMMITMENTS TO BLENDED TRANSACTIONS UNDER COMMERCIAL TERMS

Donors' commitments to blended transactions in concessional and commercial terms by instrument, 2015–2020



Note: 71 undisclosed donor commitments not included in the total grants.

Chart: Kamal El Harty | Source: Convergence, 2021

As one donor said:

"We need to make our de-risking financing work even more. Traditionally, we provide first loss. But now we are looking to change the way we are governed to invest in blended funds directly and to take mezzanine debt. This is new for us – as donors, we receive returns on our investments, so we need to organize how to deal with these returns. We are now studying how these returns can be retained and reused – either in the same blended fund and/or for outcome-based financing (or pay-for-performance financing)."

(Donor agency, Shamba Centre enquiry into sustainable finance, 2023)

During the enquiry, most of the stakeholders voiced support for a multi-donor working group and knowledge hub that would allow for experience sharing. They said the additional benefits of such a service would be:

- providing a single window for gathering project sponsors, fund managers, investment advisers, DFIs and NGOs;
- reducing transaction costs through joint due diligence, stakeholder consultations and expert advice on fund structures;
- collaborating on an aggregated project development seed facility – perhaps along with the United Nations Environment Programme's Restoration Seed Capital Facility;
- collaborating and cofinancing outcome-based schemes (also called pay-for-performance financing and blended financing).

"There is value in 'aggregating' due diligence, cofinancing and experience on blended finance and pay-for-performance financing. This will help us scale blended financing more quickly."

(Donor agency, Shamba Centre enquiry into sustainable finance, 2023)



KEY FINDING 3

DFIs are governed by rules that discourage them from taking risks to provide finance that would otherwise not be available from commercial lenders.

KEY RECOMMENDATION 3

Donor governments must provide DFIs with dedicated funds that allow them to:

- i. offer higher-risk loans, such as first loss and mezzanine debt, that have well-defined targets on sustainable food and agriculture;
- ii. provide long-term credit lines, guarantees, transaction advice and technical assistance to domestic financial institutions to build institutional knowledge on sustainable agriculture and food systems.

Ensuring that DFIs offer financing and technical assistance that no commercial financier will provide is the real test of additionality. DFIs are governed by prudential rules and statutes that prevent them from lending to high-risk projects. DFIs also hold investment-grade credit ratings (rated AA or AAA by Standard and Poor's Ratings and Fitch Ratings) and, to maintain these high ratings, their prudential regulations discourage excessive risk-taking. As the food and agriculture sector tends to offer lower financial returns than other sectors, DFIs are usually hesitant to lend to food and agriculture projects (see Figure 12). When they do, they tend to provide senior debt, rather than first-loss financing (see Box 3).

There are some exceptions. For example, the United States International Development Finance Corporation, which is financed almost entirely through budget allocations, may be able to take more risks than other DFIs, which may need to uphold their credit rating. DFIs that need to maintain investment-grade credit ratings, such as FMO and Proparco (the French development finance institution), can raise cheap financing on capital markets and lend to projects in higher-risk countries (Horrocks, n.d.).

The debate heightens when considering whether senior debt loans provided by DFIs crowd out commercial lenders. Stakeholders interviewed had different views on this matter.

According to one commercial lender interviewed:

"Development finance institutions are almost a competitor to us. They take senior debt, and we ask, 'What is their additionality?'"

(Commercial bank investing in agriculture, Shamba Centre enquiry into sustainable finance, 2023)

Similarly, one fund manager remarked:

"Development finance institutions must take on more risk. What is their value when they don't provide first-loss financing?"

(Fund manager, Shamba Centre enquiry into sustainable finance, 2023)

The DFIs that participated in this enquiry were, however, unequivocal in saying that they compete more among themselves than with private commercial lenders. They also considered their role to be that of an anchor lender, bringing comfort to other commercial lenders so that they may then invest alongside them.

DFIs view themselves as change agents and drivers of innovation.

They view their additionality as their role as financiers of early-stage start-ups in agricultural technology and green fintech in low- and middle-income countries. When financing these high-risk ventures, DFIs predominantly use public funds under their management. If these ventures reach a certain size and produce more stable cashflows, DFIs then seek to finance them using their own balance sheet until commercial investors can take over (FMO, 2022) (see Figure 13).

DFIs also see themselves as drivers of sustainable development,

investing in sustainable ventures, providing technical assistance and building sustainable financial markets in developing countries that may, in the longer term, invest in sustainable enterprises. Climate change, food security and sustainable livelihoods are key investment priorities for DFIs. Their lending is therefore increasingly

FIGURE 12 **DFIS DEPLOYED LESS FINANCING TO FOOD AND AGRICULTURE PROJECTS THAN OTHER SECTORS**

Total volume of DFI blended finance projects in millions of United States dollars, 2021

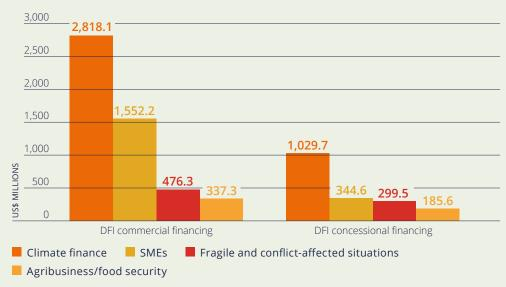


Chart: Kamal El Harty | Source: DFI Working Group on Blended Concessional Finance for Private Sector Projects, 2023

tied to improved performance against environmental, social and governance criteria and in measuring and managing climate risk. Reporting on climate risks, including scope 3 emissions – indirect emissions that organizations trigger across their value chains – is becoming a mandatory requirement when working with DFIs.

"We are not only financiers, but we are also technical advisers, facilitators, brokers and advocates for sustainable development. We have a lot of pressure from our shareholder governments to invest in nature-positive, new carbon and circular alternatives. We are increasing financing for renewable-energy-powered food processing, companion cropping and mineral fertilizer production – all areas where our technical assistance and our role as market brokers is perhaps more important than our role of financiers."

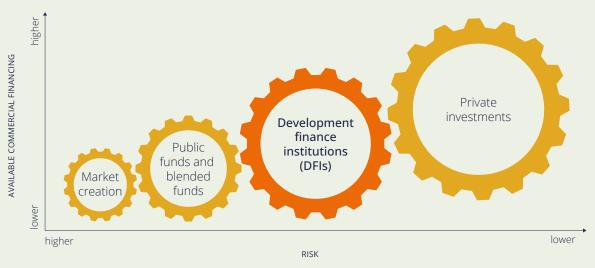
(DFI, Shamba Centre enquiry into sustainable finance, 2023)

Given the impact of climate change and biodiversity loss, combined with difficult economic conditions linked to high sovereign debt and inflation, **DFIs are seeking mandates and opportunities to take more risk and offer affordable and longer-term commercial financing.** In particular, they welcome the flexibility to:

 consider longer-term loans and provide longer-term technical assistance and transaction advisory services to accompany domestic lenders and businesses through different stages of growth and maturity;



DFIs view themselves as anchor investors cofinancing along with private investors and supporters of blended funds and public funds in market creation



Source: FMO, 2022

- work with dedicated pools of financing to provide first-loss financing (see Boxes 13 and 14);
- increase the use of grantees, hedging instruments and liquidity facilities to fund riskier projects and mobilize commercial financing.

Early examples of these pools of financing are the Food and Agriculture Resilience Mission (FARM) private sector initiative and the InvestEU guarantee programme (see Boxes 13 and 14).

A similar sentiment was echoed by the multilateral development banks that participated in the enquiry: they welcomed the option to use their callable capital (capital that has not yet been paid in by shareholders) to take additional risks. In tandem, the World Bank Evolution Roadmap, published in October 2023, reports on several in-progress reforms, including a lowered equity-to-loan ratio from 20 per cent to 19 per cent and greater use of callable capital and guarantees. This increased lending capacity – together with the reinvigorated priorities on poverty alleviation, shared prosperity on a liveable planet and transnational global challenges – is likely to see more risk-taking across the World Bank Group and the multilateral development banks' systems more widely (Development Committee, 2023).

BOX 13 PROPARCO AND FARM

French President Emmanuel Macron announced the FARM initiative at the EU summit in March 2022. Through FARM's third pillar, which focuses on strengthening local agricultural production in vulnerable countries, the French government launched the first pilot phase of the FARM private sector initiative. With an initial budget of EUR 40 million, this initiative will be implemented by Proparco and other French public financing institutions.

Proparco will use this budget to finance African and French agrifood SMEs across the entire food value chain. The starting ticket size will be EUR 100,000, and, by working through intermediaries, Proparco aims to reach SMEs with financing needs as low as EUR 1,000. Financing will be provided in the form of loans, guarantees and technical assistance to local and French banks and microfinance institutions that will on-lend to SMEs (Proparco, direct communication, 2023). The objective is to provide an incentive for local and French banks to increase lending to SMEs with limited collateral and those based in rural environments (Proparco, direct communication, 2023) (see Figure 14).

This pool of off-balance-sheet financing presents new opportunities and challenges for Proparco as it works to put in place due diligence processes to manage smaller, high-risk loans for agriculture and agrifood logistics.

As a representative of Proparco remarked:

"The FARM financing is new for us, as we are taking first loss, working with smaller ticket sizes, investing in riskier businesses with the goal of addressing food security and climate change. Our success is critical to the catalytic potential of the FARM initiative."

(Representative of Proparco, Shamba Centre enquiry into sustainable finance, 2023)

In June 2023, through the FARM initiative, Proparco allocated a grant of EUR 230,000 to Advans Côte d'Ivoire, a microfinance institution, to support a pilot programme of pre-harvest lending and technical assistance to 1,500 corn cooperatives (Proparco, 2023). In the absence of this dedicated financing, Proparco would not have been able to support the high-risk pilot programme (Proparco, 2023).

BOX 13 (CONTINUED)

FIGURE 14 OVERVIEW OF THE FARM PRIVATE SECTOR INITIATIVE

Beneficiaries	Start-ups and incubators in Africa	SMEs in Africa	Agro-industrial enterprises across the food value chain
Ticket sizes	Between EUR 1,000 and EUR 1 million	Between EUR 1,000 and EUR 5 million	Starting from EUR 5 million
Financing from the Agence Française de Développement Group, including Proparco	Financing for start-ups directly and through investment funds	Financing for SMEs in partnership with domestic banking and microfinance institutions	Financing and technical assistance for agro-industrial enterprises across the food value chain
In partnership with French public financing institutions	Support for the acceleration of start-ups	Financing for SMEs in partnership with French banks	Financing and technical assistance for agro-industrial enterprises seeking to establish themselves in Africa

Source: Proparco, direct communication, 2023

BOX 14 THE EUROPEAN UNION'S INVESTEU PROGRAMME

InvestEU provides an EU budgetary guarantee to the European Bank for Reconstruction and Development (EBRD), allowing the bank to provide unfunded guarantees to financial intermediaries.

Under the InvestEU guarantee agreement signed between the European Commission and the EBRD in December 2022, the EBRD will extend an EU budgetary guarantee valued at EUR 470 million to eligible partner financial institutions in 12 EU Member States. This guarantee will be partially covered by the first-loss cover provided by the European Commission (EBRD, 2023).

With the support of this EU budgetary guarantee, EBRD gains the capacity to take on risk at the first-loss level and have skin in the game by going beyond its typical risk-taking capacity. It is estimated that EBRD will unlock EUR 2.1 billion of financing by extending these guarantees to financial institutions. This financing will support projects across a wide range of sectors, including sustainable infrastructure, energy, food, the green and blue economies and digitalization (Ahlemeyer, 2022).

Since this guarantee is provided by InvestEU, EBRD does not set aside reserves from its own financial resources to cover potential loan losses in the case of default. The freed-up financial resources, traditionally earmarked for guarantees, can be used to increase EBRD's lending capacity to support more beneficiaries.

In addition, under this agreement, financial institutions that benefit from the risk reduction on their portfolios of loans through the EBRD guarantees will be required to improve the conditions of the loans extended to end-borrowers. This improvement may include lower collateral requirements, lower interest rates and long loan terms (Investment Committee of the InvestEU Fund, 2023)

Due to the additionality of the InvestEU guarantees, the EBRD is considering increasing its guarantees to up to EUR 805 million. This was to be decided in December 2023 (EBRD, 2023).



KEY FINDING 4

More research and data on the performance of agrifood SME loans that originate from donors are a prerequisite for making ODA more catalytic.

KEY RECOMMENDATION 4

Donors should create a data repository on the performance of agrifood SME loans, based on the experiences of the Council on Smallholder Agricultural Finance and MIX Market.

To scale lending and blending, donors need research and data on the loans they provide to agrifood SMEs. They also need to be able to compare their own portfolios of agrifood enterprise loans with those of other donors and DFIs. While donors may be collecting this information, there is no public data repository where these data could be recorded, cleaned and prepared for investment decisions. The lack of comparable data impedes transparency and the development of the market insight that is so critical for building inclusive markets. The experience of Acumen illustrates this point (see Box 15).

Similarly, CSAF, a network of impact investors, is a successful example of the value added of sharing and analysing data collectively. CSAF broke new ground in collecting and analysing data on loans that originate from donor funds and are disbursed by CSAF members to agrifood SMEs in developing countries. Data are collected on loans by region, size, existing versus new borrowers, informal and less-developed value chains, and contract duration. CSAF members benefit from comparative analyses and can find solutions to common challenges. Aceli Africa was launched, in part, to address some of these challenges.

BOX 15 ACUMEN RESILIENT AGRICULTURE FUND

Acumen, through grant financing from donors, invests in marginalized SMEs and receives revenue of US\$0.87 for each US\$1.00 invested (Shamba Centre for Food & Climate, 2023). Acumen continues to support these SMEs, carefully recording their progress on climate resilience, sustainable farming and processing practices and the management of their assets and cashflow.

Using these data, Acumen, through Acumen Capital Partners, launched the Acumen

Resilient Agriculture Fund in 2022. The fund takes equity stakes in SMEs to support the increase of climate-resilient farming and processing practices. Concessional financing for the fund was provided by Acumen and the Green Climate Fund, with additional commercial financing from FMO, the Soros Economic Development Fund, Proparco, the Children's Investment Fund Foundation, Global Social Impact, the IKEA Foundation and others (ARAF, n.d.).

Other examples include MIX Market, a data catalogue for financial service providers targeting unbanked people in developing countries, and the Smallholder and Agri-SME Finance and Investment Network, which provides resources and designs clinics to help SMEs prepare due diligence for investors.

During the enquiry, several stakeholders voiced support for a wider data repository on agrifood SME loans (see Box 16), based on the experiences of Acumen, IDH, CSAF and MIX Market.

BOX 16 THE VALUE OF LOAN-LEVEL DATA: THE IDH-NEUMANN KAFFEE GRUPPE ADVANCE PAYMENT PROGRAMME

The Neumann Kaffee Gruppe (NKG) launched the NKG Bloom advance payment programme with a first-loss guarantee from the IDH Farmfit Fund and a second-loss guarantee from USAID. Implementation began in Uganda in 2017. NKG Bloom operates through farmer services units, which are set up within NKG export companies. These units provide coffee farmers with service bundles, including mobile money advances, fertilizer inputs and training, to enable them to run their farms at full potential and maximize their incomes. Farmers are provided with the preferred option to repay the money advances with harvested coffee.

Assessing the credit risk of smallholder farmers is challenging due to the lack of reliable data on their productivity. NKG Bloom overcame this challenge by assessing the credit risk and the debt level of farmers based on transactional data from the sales of coffee by farmers to NKG export companies. The credit a farmer can obtain is contingent on the volume of coffee they supplied in the prior season (FRP and Rural and Agricultural Finance Learning Lab, n.d.). NKG Bloom aims to expand its risk appetite and additionality by offering longer-term loans to farmers with well-established track records of repaying short-term loans.



Conclusion

The political mood has never been more optimistic about high-risk financing. Donors and DFIs are displaying an appetite for high risks: at COP28 in the United Arab Emirates, US\$57 billion was committed to climate finance, with food and agriculture being earmarked as a priority sector. However, geopolitics, sovereign debt, high interest rates and increasing numbers of climate catastrophes are likely to keep disrupting food and agricultural markets, triggering ongoing food crises. Food security will continue to be a pressing problem across the developing world in the medium term. Donor funding is therefore an even more sought-after resource and, as providers of rare resources, donors can be bolder and seek opportunities to make each donor dollar stretch even further.

The Shamba Centre for Food & Climate's enquiry into sustainable finance in agrifood systems demonstrates that the risk appetite of donors and DFIs is on the rise. They are already exploring ways to complement their traditional concessional financing with commercial lending. In tandem, DFIs are ready to work with dedicated funds to take on more risks and support institutions, funds and projects in the longer term.

Implementing the recommendations of this enquiry will require widespread changes by donors, DFIs and their beneficiaries in developing countries. The catalytic power and the demonstration effect of donor financing must not be underestimated. If donors and DFIs change their risk-return sentiment to aim for even greater additionality, and beneficiary governments work with them to make domestic economies more stable, these recommendations promise to make agrifood development finance truly transformative.

REFERENCES

- &Green. 2023. *Our Structure*. Available from: https://www.andgreen.fund/about-us/
- Access Finance Rwanda. (2020). Agriculture Finance Thematic Report: FinScope Rwanda 2020. Available from: https://afr.rw/downloads/agriculture-finance-thematic-report-finscope-rwanda-2020/
- African Development Bank Group.
 2021a. Dakar 2 Summit: Development
 partners commit \$30 billion to boost
 food production in Africa. Press release.
 African Development Bank Group.
 Available from: https://www.afdb.org/en/
 news-and-events/press-releases/dakar-2summit-development-partners-commit-30billion-boost-food-production-africa-58598
- African Development Bank Group. 2021b.

 African Development Bank approves

 \$10 million equity investment to boost
 cold storage and distribution of food,
 pharmaceuticals, in East Africa. Press
 release. African Development Bank Group.
 Available from: https://www.afdb.org/
 en/news-and-events/press-releases/
 african-development-bank-approves10-million-equity-investment-boostcold-storage-and-distribution-foodpharmaceuticals-east-africa-46442
- AgDevCo. 2019. Transforming Communities in Northern Malawi: A case study of AgDevCo's impact through its investment in Tropha.

 London: AgDevCo. Available from: https://beamexchange.org/uploads/filer_public/ac/c0/acc0115d-5a16-4ec0-b617-85548999da95/tropha_case_study_final.pdf
- Ahlemeyer, V. 2022. InvestEU: EBRD and
 European Commission sign agreement to
 unlock €2.1 billion. Press release. European
 Bank for Reconstruction and Development.
 Available from: https://www.ebrd.com/
 news/2022/investeu-ebrd-and-europeancommission-sign-agreement-to-unlock-21billion.html

- Akademiya2063 and ZEF (Zentrum für Entwicklungsforschung). 2020. From Potentials to Reality: Transforming Africa's food production; Investment and policy priorities for sufficient, nutritious and sustainable food supplies. Bonn: Program of Accompanying Research for Agricultural Innovation. Available from: https://www.zef.de/fileadmin/downloads/ZEF_Akademiya2063.pdf
- ARAF (Acumen Resilient Agriculture Fund). n.d. *The Acumen Resilient Agriculture Fund* (ARAF). Available from: https://arafund.com/
- Burwood-Taylor, L. 2014. *German impact fund supports African agriculture*.

 News article. Agri Investor. Available from: https://www.agriinvestor.com/kfw-led-agri-fund-lends-african-agriculture/
- Chemonics and Kois. 2021. *Blended Finance for Agricultural Finance*. Available from: https://chemonics.com/wp-content/uploads/2021/07/Blended-Finance-for-Agricultural-Finance_Final.pdf
- Convergence. 2021. *The State of Blended Finance 2021*. Available from: https://www.convergence.finance/resource/the-state-of-blended-finance-2021/view
- Convergence. 2023. Blended Finance & Leveraging Concessionality. Available from: https://www.convergence.finance/resource/blended-finance-and-leveraging-concessionality/view
- CSAF (Council on Smallholder Agricultural Finance). 2018. *State of the Sector 2018*. CSAF. Available from: https://www.csaf.org/wp-content/uploads/2018/08/CSAF_State_of_the_Sector_2018_FINAL.pdf
- CSAF. 2023a. *CSAF Open Data Portal*. Available from: https://data.csaf.org
- CSAF. 2023b. State of the Sector 2023. CSAF. Available from: https://csaf.org/ wp-content/uploads/2023/07/CSAF_State_ of_Sector_2023.pdf

- Development Committee. 2023. Ending
 Poverty on a Livable Planet: Report to
 Governors on World Bank Evolution.
 Available from: https://www.devcommittee.
 org/content/dam/sites/devcommittee/doc/documents/2023/Final%20Updated%20
 Evolution%20Paper%20DC2023-0003.pdf
- DFI Working Group on Blended Concessional Finance for Private Sector Projects. 2023. DFI Working Group on Blended Concessional Finance for Private Sector Projects: Joint Report 2022. Available from: https://www.adb.org/documents/dfi-blended-concessional-finance-report-2022
- EBRD (European Bank for Reconstruction and Development). 2023. *InvestEU Green Uncapped Portfolio Guarantee Framework*. Available from: https://www.ebrd.com/work-with-us/projects/psd/54186.html
- FAO (Food and Agriculture Organization of the United Nations), IFAD, United Nations Children's Fund, World Food Programme and World Health Organization. 2020. The State of Food Security and Nutrition in the World 2020: Transforming food systems for affordable healthy diets. Rome: FAO. Available from: http://www.fao.org/3/ca9692en/CA9692EN.pdf
- FMO. 2022. Climate Action Plan: Building on our achievements and taking additional action to 2030. Available from: https://www.fmo.nl/l/en/library/download/urn:uuid:25c25d01-4d2b-4585-a5ca-dd5682de71fe/fmo+climate+action+plan_2022.pdf
- FMO. n.d. Investment Evaluation Summary:
 African improved food; Rwanda. Available
 from: https://www.fmo.nl/l/en/
 library/download/urn:uuid:db4fe8919e86-4be5-8dde-d21bd4b2800c/
 aif_investment+evaluation_fv_
 external+version+%281%29.
 pdf?format=save_to_disk

- FRP (Mastercard Foundation Fund for Rural Prosperity) and Rural and Agricultural Finance Learning Lab. n.d. Strengthening Agricultural Supply Chains through the Delivery of Financial Services.

 SAFIN Network. Available from: https://safinetwork.org/strengthening-agricultural-supply-chains-through-the-delivery-of-financial-services/
- Hamirani, H. n.d. Financing the Good Food Transformation to Promote Fiscal Resilience, Addressing Food Security, Human and Planetary Health. Available from: https://goodfood.finance/2023/09/20/ publicfinanceicfm/
- Horrocks, P. n.d. *Does the Development*Finance System Have the Right Level of Risk,
 Return and Impact to Mobilise the Private
 Sector and Deliver Development? Association
 of European Development Finance
 Institutions. Available from: https://www.
 edfi.eu/insight/does-the-developmentfinance-system-have-the-right-level-of-riskreturn-and-impact-to-mobilise-the-privatesector-and-deliver-development/
- International Forum of Sovereign Wealth Funds and One Planet Sovereign Wealth Fund Network. 2023. Newton's Second Law: Sovereign wealth funds' progress on climate change. Available from: https://www.ifswf.org/sites/default/files/IFSWF_Newtons_Second_Law.pdf
- Investment Committee of the InvestEU Fund. 2023. EBRD Green Uncapped Guarantee Framework (MS-C Romania): INVEU-ICR-0031-2023; Sustainable infrastructure window (SIW). Meeting no. 16. 8-9 June 2023. Available from: https://investeu.europa.eu/system/files/2023-07/INVEU-ICR-0031-2023_SIW%20%28EBRD%29%20Conclusions_EBRD%20Green%20Uncapped%20Guarantee%20Framework%20%28MS-C%20Romania%29.pdf
- ISF Advisors. 2022. The State of the Agri-SME Sector: Bridging the finance gap. Penicuik, United Kingdom: Commercial Agriculture for Smallholders and Agribusiness. Available from: https://isfadvisors.org/wp-content/uploads/2022/04/ISF_AgriSME-Finance-state-of-the-sector-report.pdf

- K4D (Knowledge, Evidence and Learning for Development). 2021. *K4D International Nature Learning Journey: Session 5; Increasing financial flows and the role of finance in sustaining nature*. K4D. Available from: https://www.ids.ac.uk/download.php?file=wp-content/uploads/2021/07/K4D-International-Nature-Learning-Journey-Session-5-summary.pdf
- Koloma, Y. and Kemeze, F. H. 2022. "COVID-19 and perceived effects on agricultural financing in Africa: Evidence and policy implications". *African Development Review* 34 (Suppl. 1): S63-S79. Available from: https://www.ncbi.nlm.nih.gov/pmc/articles/PMC9349708/
- Laborde, D., Murphy, S., Parent, M.,
 Porciello, J. and Smaller, C. 2020. *Ceres2030: Sustainable solutions to end hunger; Summary report.* International Food
 Policy Research Institute, International
 Institute for Sustainable Development
 and Cornell University. Available from:
 https://ceres2030.iisd.org/wp-content/
 uploads/2021/03/ceres2030_en-summaryreport.pdf
- Marketlinks. 2024. Finance Champions:
 Summaries and takeaways from USAID
 missions in Georgia, India, Kosovo and the
 REFS Bureau. Available from: https://www.
 marketlinks.org/blogs/finance-championssummaries-and-takeaways-usaid-missionsgeorgia-india-kosovo-and-refs-bureau
- Naeve, K. 2022. How Impact-linked Finance Incentivizes High-impact Investment in Agricultural SMEs: A case study of Root Capital's Social Impact Incentives (SIINC) project. Cambridge, MA: Root Capital. Available from: https://rootcapital.org/wp-content/uploads/2022/01/How-Impact-Linked-Financing-Incentivizes-High-Impact-Investment-in-Agricultural-SMEs.pdf
- Norwegian Ministry of Foreign Affairs. n.d. Calls for Proposals: Design and implementation of a first loss facility to catalyze agri-SME investments in Africa; Phase 1. Available from: https://grants.mfa. no/#call/3401/details

- OECD (Organisation for Economic Co-operation and Development). 2014. Results-based Funding: Key take-aways from a technical workshop. Available from: https://www.oecd.org/dac/peer-reviews/ Results-based-financing-key-take-aways-Final.pdf
- OECD. 2020. Blended Finance Principles Guidance. Available from: https://one.oecd.org/document/DCD/DAC(2020)42/FINAL/En/pdf
- OECD. 2021. OECD DAC Blended Finance
 Principle 2: Design blended finance to
 increase the mobilisation of commercial
 finance. OECD. Available from: https://
 web-archive.oecd.org/2021-03-08/550348Principle_2_Guidance_Note_and_
 Background.pdf
- OECD Statistics. 2023. *Creditor Reporting System (CRS)*. Available from: https://stats.
 oecd.org/Index.aspx?DataSetCode=crs1
- Principles for Responsible Investment (PRI). 2019. *PRI Awards 2019 Case Study: Land Degradation Neutrality Fund.*Available from: https://www.unpri.org/showcasing-leadership/pri-awards-2019-case-study-land-degradation-neutrality-fund/4845.article
- Proparco. 2023. In Côte d'Ivoire, Advans supports small corn producers, with support from Proparco. Press release. Available from: https://www.proparco.fr/en/actualites/cote-divoire-advans-supports-small-corn-producers-support-proparco
- Restoration Seed Capital Facility. 2023. About Us. Available from: https:// restorationfacility.org/about/
- SAFIN (Smallholder and Agri-SME Finance and Investment Network) and ISF Advisors. 2020. *Agri-SME Taxonomy*. Learning brief. SAFIN and ISF Advisors. Available from: https://safinetwork.org/wp-content/uploads/2023/03/e03597_6cc65702918e4bdeae 734f54b3585b32.pdf

- SDC (Swiss Agency for Development and Cooperation). 2017. SDC Handbook on Private Sector Engagement. Bern: Federal Department of Foreign Affairs. Available from: https://www.eda.admin.ch/dam/deza/en/documents/die-deza/strategie/Handbook_PSE_EN.pdf
- SDC. 2022. Incentivising Lenders: The case of the catalytic market facility Aceli Africa (Aceli); Case study. Bern: SDC. Available from: https://www.shareweb.ch/site/EI/Documents/PSE/PSE%20Toolbox/SDC%20Case%20Study%20Catalytic%20Market%20Facility%20Aceli%20Africa%20%28Aceli%29.pdf
- SEO Amsterdam Economics. 2019.

 Independent Assessment of the AGRI3 Fund
 Proposal. Amsterdam: SEO Amsterdam
 Economics. Available from: https://www.seo.nl/wp-content/uploads/2020/07/2019-76-Independent-Assessment-AGRI3-Fund-Proposal.pdf
- Shamba Centre for Food & Climate. 2023. Innovative and practical donor approaches to sustainable finance for food systems transformation. Webinar. 24 July 2023. Available from: https://www.shambacentre.org/webinar-on-innovative-donor-approaches-to-sustainable-finance
- Stevens, D. 2023. Agriculture Insurance:

 Partnerships remain critical for Africa.

 Available from: https://www.foodformzansi.
 co.za/agriculture-insurance-partnerships-remain-critical-for-africa/
- The Chronicles. 2023. Agaciro Development Fund, Hinga Wunguke Partner to Strengthen Food Systems, Promote Agricultural Markets. Available from: https://www.chronicles.rw/2023/11/22/agaciro-development-fund-hingawunguke-partner-to-strengthen-food-systems-promote-agricultural-markets/
- United Nations. 2015. Addis Ababa
 Action Agenda of the Third International
 Conference on Financing for Development
 (Addis Ababa Action Agenda). New York:
 United Nations. Available from: https://
 sustainabledevelopment.un.org/content/documents/2051AAAA_Outcome.pdf

- USAID (United States Agency for International Development). 2023. *Bridging the Gap: Financing Africa's agricultural growth*. Available from: https://www.usaid.gov/fact-sheet/fasa-fund
- USAID. n.d. *Glossary Terms and Definitions*. Available from: https://www.usaid.gov/energy/mini-grids/glossary
- von Braun, J., Chichaibelu, B.B., Torero
 Cullen, M., Laborde, D. and Smaller, C. 2020.
 Ending Hunger by 2030: Policy actions and
 costs. International Institute for Sustainable
 Development, International Food Policy
 Research Institute, Cornell University and
 ZEF. Available from: https://www.zef.de/
 fileadmin/downloads/SDG2_policybrief.pdf



List of stakeholders engaged

The Shamba Centre for Food & Climate engaged with 69 organizations and 12 individual experts as part of its enquiry into sustainable finance in agrifood systems.

Banks/asset managers	Climate Asset Management CRDB Bank Equity Group National Bank of Commerce Tanzania NMB Bank Tanzania Rabobank UBS Investor Watch
Blended funds	Agri-Business Capital Investment Committee Aceli Africa Acumen Fund AgDevCo AGRI3 Fund ASN Fund/Aqua-Spark Council on Smallholder Agriculture Finance Food Securities Fund Incofin Land Degradation Neutrality Fund
Consulting firms	JBQ Africa McKinsey & Company Sahel Consulting
DFIs	Dutch Entrepreneurial Development Bank French Development Agency KfW Development Bank Proparco
Donors	Dutch Ministry of Foreign Affairs European Commission European Commission – Directorate-General for Climate Action European Commission – Directorate-General for Environment French Ministry for Europe and Foreign Affairs German Federal Ministry of Economic Cooperation and Development Deutsche Gesellschaft für Internationale Zusammenarbeit Swiss Agency for Development and Cooperation United Kingdom Foreign, Commonwealth & Development Office United States Agency for International Development

Finance networks	Convergence Ecosystems Knowledge Network Global Impact Investing Network Good Food Finance Network Green Fintech Network Institutional Investors Group on Climate Change Sustainable Finance Geneva Swiss Sustainable Finance
International organizations	International Finance Corporation OECD Centre on Green Finance and Investment Smallholder and Agri-SME Finance and Investment Network United Nations Development Programme Sustainable Finance Hub United Nations Environment Programme Economics of Ecosystems and Biodiversity initiative World Bank
Investment research and knowledge providers	Center for International Climate Research – Shades of Green Institutional investor
NGOs	Africa Enterprise Challenge Fund AGRA Climate Policy Initiative Environmental Defense Fund IDH International Union for Conservation of Nature Landscape Finance Lab Taskforce on Nature-related Financial Disclosures World Resources Institute World Wildlife Fund
Philanthropic institutions	Bill & Melinda Gates Foundation Mastercard Foundation Rockefeller Foundation
Private companies	AFEX
Public funds	European Bank for Reconstruction and Development Global Environment Facility Good Agriculture & Food Security Program Green Climate Fund International Fund for Agricultural Development
12 individual experts	



Shamba Centre

1 rue Fendt Geneva, Switzerland Email: info@shambacentre.org www.shambacentre.org



Secretariat of the Global Donor Platform for Rural Development

hosted by the International Fund for Agricultural Development (IFAD)

Via Paolo di Dono 44 00142 Rome, Italy Phone: +39 06 5459 2512 Email: secretariat@donorplatform.org www.donorplatform.org



The Global Donor Platform for Rural Development (GDPRD) and the Shamba Centre for Food & Climate have undertaken an enquiry on how to make donors and public funds more catalytic for food systems through innovative financing approaches. This report is part of the GDPRD workstream on sustainable/blended financing for SDG2.

March 2024

